

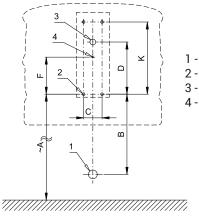


SLPN 10E



- vandal-proof
- stainless steel wall hung urinal with integrated infra-red electronics
- rear assembling by the mounting plate and special screws
- system reacts to the user attendance in front of the urinal at a maximum distance of 0,7 m, minimum stay time in active range is 7,5 s
- system flushes after leaving of user from active range
- adjustable flushing time 0,5 15,5 s
- parameters adjustment by remote control SLD 03
- automatic hygiene flushing after 24 hours non-use
- monitoring of battery capacity (for models with index B)
- material AISI 304
- brushed finish

Dimensions



- 1 water outlet Ø 32 mm
- 2 holes for fitting
- 3 water supply G 1/2"
- 4 power supply

Technical Specification

Operating voltage

 SLPN 10E 24 V DC SLPN 10EB 6 V Power input operating by 24 V DC 7 W

operating by 6 V 3 W **Battery life**

 4 pcs. AA alkaline batteries AA, 1,5 V, 2700 mAh Active range

Recommended flow pressure

Rate of flow Water inlet

approx. 2 years (100 uses per day) 0,6 - 0,75 m 0,1 - 0,6 MPa

12 l/min. (inf. data) male thread G 1/2"

Dimensions (mm)	Α	В	С	D	F	К
KEG	520	237	67	190	135	263

^{*} for the height of the front edge of the urinal 650 mm above the floor

Supply Specification

SLPN 10E - Supply No. 91109 SLPN 10EB - Supply No. 91105 stainless steel urinal with flushing head and electronics, electromagnetic valve, angle valve with filter, connecting hoses, TORX screws (4 pcs.), siphon, 4 pc. AA alkaline batteries 1,5 V, 2700 mAh with battery case (SLPN 10EB)

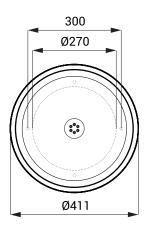
Recommended Accessories

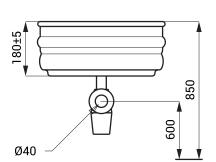
SLZ 01Y -**Supply No. 05012** power supply 24 V DC for operating of max. 5 pcs. of flushing units **SLZ 01Z Supply No. 05011** power supply 24 V DC for operating of max. 9 pcs. of flushing units SLZ 04Y **Supply No. 05042** power supply 24 V DC for DIN rail, for operating of max. 5 pcs. of flushing units SLZ 04Z -**Supply No. 05041** power supply 24 V DC for DIN rail, for operating of max. 9 pcs. of flushing units SLZ 04X -**Supply No. 10049** power supply 24 V DC for DIN rail, for operating of max. 15 pcs. of flushing units **SLZ 06 Supply No. 05060** power supply 24 V DC for operating of max. 1 pc. of flushing unit remote control for an adjustment of parameters **SLD 03 Supply No. 07030** SLR 02N -Supply No. 08021 mounting frame to the plasterboard for the urinal **Supply No. 06360** set of 4 pcs. alkaline batteries AA 1,5 V, 2700 mAh (for models with index B) **SLA 36**

SLUN 77

- stainless steel counter top washbasin
- assembling by screws
- material AISI 304
- brushed finish

Dimensions





Supply Specification

SLUN 77 - Supply No. 93774 stainless steel washbasin, siphon, screw (4 pcs.), pad (4 pcs.)

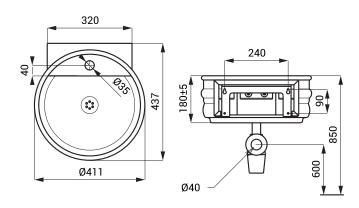
Recommended Accessories

SLU 60 - Supply No. 03600 automatic washbasin mixer, 24 V DC **SLU 60B** - Supply No. 03605 automatic washbasin mixer, 6 V - Supply No. 03420 automatic wall-mounted mixer, 24 V DC SLU 42K SLU 42KB - Supply No. 03425 automatic wall-mounted mixer, 6 V **SLU 43** - Supply No. 03430 automatic wall-mounted stainless steel washbasin tap, 24 V DC **SLU 43B** - Supply No. 03435 automatic wall-mounted stainless steel washbasin tap, 6 V SLU 43KB - Supply No. 03431 automatic wall-mounted washbasin tap, 6 V



- stainless steel wall hung washbasin
- with a tap hole
- material AISI 304
- brushed finish

Dimensions



Supply Specification

SLUN 77A - Supply No. 93775 stainless steel washbasin, siphon, mounting set



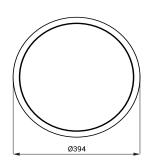
SLZN 82

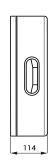
SLZN 82

85821

Stainless steel mirror KEG

- mounting on the wall
- dimensions 394 x 394 x 114 mm
- mirror high polished finish
- frame brushed finish





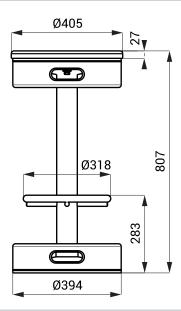


- stainless steel bar stool
- fixed to the floor or self-standing
- dimensions 807 x Ø 405 mm
- brushed finish
- seat made of handmade oak wood

Detail:



Dimensions



Supply Specification

SLZN 92 - Supply No. 85920 stainless steel bar stool, mounting set